Annual Report 2018 W&W Group

Analyst Conference Call March, 29th 2019





Agenda

- 1 Overview Group Financial Results
- 2 Segment Details
- 3 Group Strategy and Outlook



Highlights 2018

Successful year 2018.

- Group net profit 2018 with €215.2mn as expected below 2017 but despite big investments in future development and digitalisation above target (min. €200.0mn).
- Productivity growth rate of 5.2% above plan (5.0%).
- Disproportionately small increase in administrative expenses to €1,073.1mn (2017: €1,062.5mn).
- Again strong result in the property & casualty insurance segment. Combined Ratio at 89.5% (2017: 90.7%).
- Lower financial result driven by lower result from unit linked portfolio but compensated by lower insurance benefits. In life
 insurance deliberately controlled due to lower requirements for additional interest reserves.
- €271.5mn increase in IFRS equity. All entities fulfil all risk-bearing capacity ratios.
- Stable and reliable dividend of € 0.65 per share, yield exceeding expected weighted yield of both MDAX and SDAX.

Growth above average market rate in relevant areas achieved.

- Gross new business Bausparen +1.4% above strong previous year.
- New construction finance business increased with +14.0% noticeably above market.
- Increase in gross premiums written in property & casualty insurance with +5.5% noticeably above market.
- Life insurance is catching up significantly with + 4.1% compared to the previous year and the market. Company pension schemes: amount of contributions continues to grow strongly by + 6.4%.
- Health insurance premiums at + 8.0%, significantly higher than previous year and the market.
- Growth of gross fund portfolio at + 4.6%, well above market.

Journey shows successes.

- Digital business models exceed expectations (e.g. Adam Riese, Wohnwelt, FinanzGuide).
- Acquisition of Aachener Bausparkasse grants Wüstenrot exclusive distribution partnership with 8 insurance companies (e.g. HUK).
- Further progress in modernisation of our traditional brands Wüstenrot and Württembergische.



Results 2018 – Overview

Group segments	2017 (in €mn)	2018 (in €mn)	∆ Delta (in € mn)
Segment Home Loan and Savings Bank	58.5	59.1	+0.6
Segment Life and Health Insurance	31.8	24.7	-7.1
Segment Property/Casualty Insurance	125.8	131.4	+5.6
Others/Consolidation	41.9	0.0	-41.9
Group Net Profit	258.0	215.2	-42.8
Earnings before income taxes	292.4	320.5	+28.1
Income taxes	- 34.4	-105.3	+70.9



Net profit as communicated below previous year's result and above guidance.



Agenda

- 1 Overview Group Financial Results
- 2 Segment Details
- 3 Group Strategy and Outlook



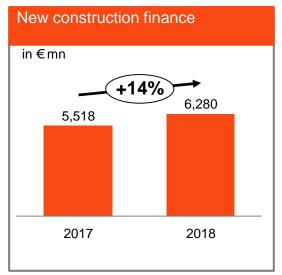
Consolidated net results W&W Group

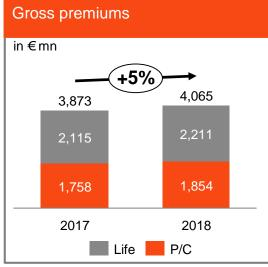
Profit & Loss	2017 (in € mn)	2018 (in € mn)
Net financial result	1,944,7	1,333,4
Net commission income/expense	-401,8	-428,6
Earned premiums (net)	3,809.3	4,000,1
Insurance benefits (net)	-4,030,4	-3,553,7
General administrative expenses	-1,062,5	-1,073,1
Net other operating income/expense	33,2	42,5
Segment net income from continued operations before income taxes	292,4	320,5
Income taxes	-34,4	-105,3
Segment net income after taxes	258,0	215,2



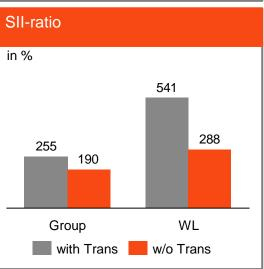
Result below previous year but above guidance.











Home Loan & Savings segment

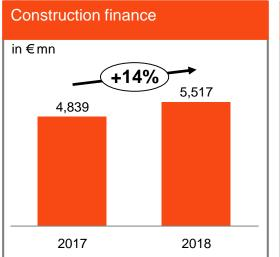
Profit & Loss	2017 (in €mn)	2018 (in €mn)
Net financial result	414,9	382,1
Net commission income/expense	5,5	17,3
Earned premiums (net)	_	<u> </u>
Insurance benefits (net)	_	
General administrative expenses ¹	-360,0	-337,9
Net other operating income/expense	29,5	24,5
Segment net income from continued operations before income taxes	90,0	86,1
Income taxes	-31,5	-27,0
Segment net income after taxes	58,5	59,1

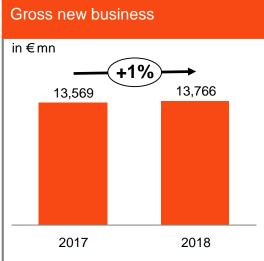


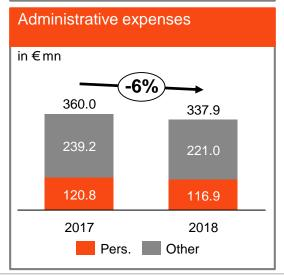
Result slightly above previous year.













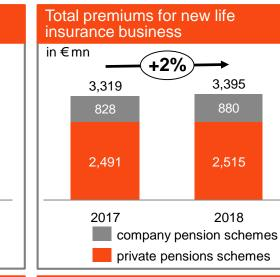
Life & Health Insurance segment

Profit & Loss	2017 (in € mn)	2018 (in € mn)
Net financial result	1,425,8	853,0
Net commission income/expense	-131,6	-140,2
Earned premiums (net)	2,149,9	2,253,6
Insurance benefits (net)	-3,152,1	-2,649,1
General administrative expenses ¹	-260,9	-263,3
Net other operating income/expense	-29,9	-14,4
Segment net income from continued operations before income taxes	1,2	39,6
Income taxes	30,7	-14,8
Segment net income after taxes	31,8	24,7



in € mn

2,046





Additional interest reserve

+8%

2,201

2,046

2018

Opening

155



+2%

3,395

2,515

2018



Result below previous year.

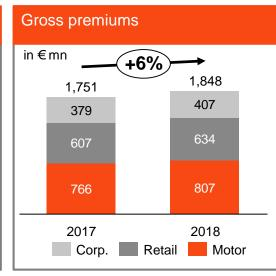


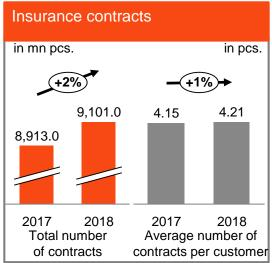
¹ Includes rental income with other segments and service revenues

Property & Casualty Insurance segment

Profit & Loss	2017 (in € mn)	2018 (in € mn)
Net financial result	55,8	60,9
Net commission income/expense	-225,0	-246,5
Earned premiums (net)	1,415,0	1,490,1
Insurance benefits (net)	-743,1	-760,1
General administrative expenses ¹	-346,5	-361,1
Net other operating income/expense	14,2	15,0
Segment net income from continued operations before income taxes	170,5	198,3
Income taxes	-44,7	-67,0
Segment net income after taxes	125,8	131,4











Result even above strong previous year.



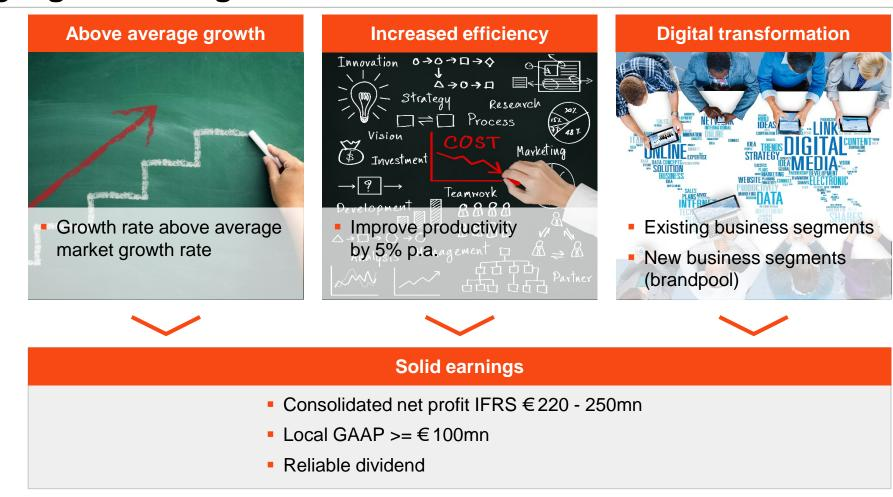
¹ Includes rental income with other segments and service revenues

Agenda

- 1 Overview Group Financial Results
- 2 Segment Details
- 3 Group Strategy and Outlook



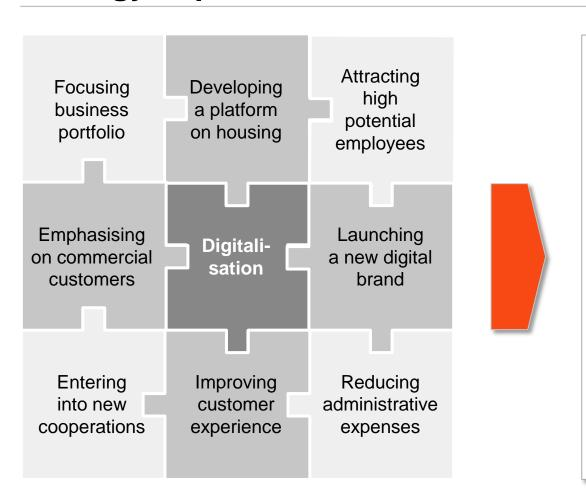
Top strategic goals – long term

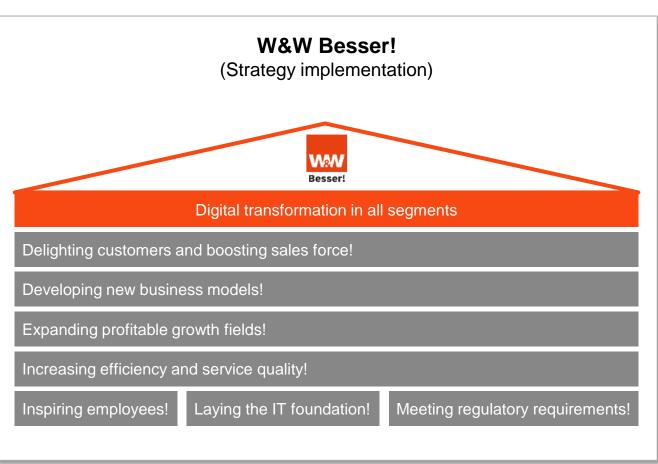


> Goal: Long-term profitable, risk-averse growth above market average.



Strategy implementation bundled in "W&W Besser!"

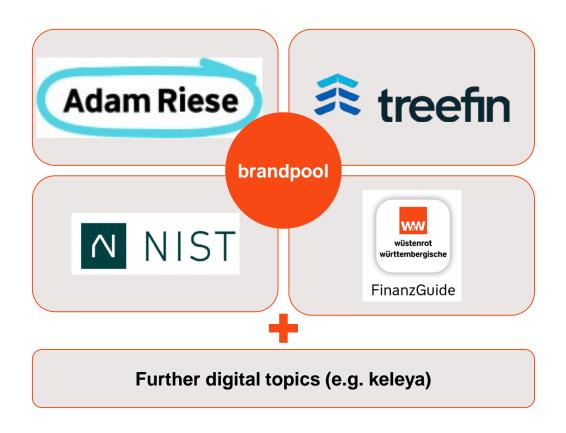




Clear objective: W&W as winner of the upheaval in the financial industry.



"brandpool": developing new digital business models



Our new business segment "brandpool"

- √ defined its initial scope
- ✓ started in 2018

Our new digital brand Adam Riese

- offerings expanded to personal liability, legal protection, home contents, dog owner liability, and business liability insurance
- ✓ acquired over 30,000 contracts in 2018

Our new innovation **Nist**

- ✓ is a digital, personal companion for buying the desired real estate
- ✓ completed its first business model tests successfully

Our independent insurance broker treefin

- ✓ targets new customers outside W&W
- √ had over 16,000 new registrations in 2018

Our new digital financial assistant FinanzGuide

- ✓ launched in 2018 for W&W customers
- ✓ had more than 15,000 registered users at the end of 2018
- > W&W invests in innovative, future-oriented new business models.



Further implemented strategic activities





Our new digital platform "Wüstenrot Wohnwelt"

- offering for potential real estate buyers and owners
- ✓ real estate search engine
- ✓ third party offerings around living
- ✓ started in 2018
- ✓ approx. 1 million visitors and 6 million page views in 2018

Our new W&W Campus

- construction phase one completed in time
- √ 1,200 new, modern workspaces are in use
- ✓ phase two on-going



Outlook 2019

Growth

New business expected to rise in all core business segments.

Investments

- We expect continuing high investments in future development and digitalisation.
- In the first half of the year, we expect to close the sale of Wüstenrot Bank AG Pfandbriefbank.
- We expect to close the acquisition of Aachener Bausparkasse in second half year of 2019.

IFRS

• We stick to our long-term goal of €220 to 250mn net profit. For 2019, we expect to exceed the previous year's result of €215mn and thus reach the target corridor.

Local GAAP

Net profits under local GAAP (HGB) at approx. € 90mn.

Dividend

Stable and reliable dividend policy: at least equal to previous year's level (2017: €0.65 / share).

> W&W Group continues on a stable growth and earnings course.



Thank you for your kind attention!

English website available: www.ww-ag.com Report German + English



For further information please contact:

Michael Ellwanger Head of Investor Relations

ir@ww-ag.com

+49 711 662 725252

www.ww-ag.com

Fact Sheet German + English



IR Newsletter





Financial calendar 2019

0-0	05/04/2019	Bankhaus Lampe Deutschlandkonferenz, Baden-Baden
0_0	08/04/2019	Montega Roadshow, Frankfurt
0	10/04/2019	Commerzbank Roadshow, Zürich
0	11/04/2019	Montega Roadshow, Hamburg
0	15/05/2019	W&W AG Quarterly Statement 3M 2019
0_0	05/06/2019	W&W AG Annual General Meeting, Ludwigsburg
0-0	13/08/2019	W&W AG Interim Report 6M 2019
0_0	23-25/09/2019	Berenberg Conference, Munich
0	14/11/2019	W&W AG Quarterly Statement 9M 2019
0	25-27/11/2019	Eigenkapitalforum, Frankfurt

Further information: www.ww-ag.de/calendar



Disclaimer

This presentation and the information contained herein, as well as any additional documents and explanations (together the "material"), are issued by Wüstenrot & Württembergische AG ("W&W").

This presentation contains certain forward-looking statements and forecasts reflecting W&W management's current views with respect to certain future events. These forward-looking statements include, but are not limited to, all statements other than statements of historical facts, including, without limitation, those regarding W&W's future financial position and results of operations, strategy, plans, objectives, goals and targets and future developments in the markets where W&W participates or is seeking to participate. The W&W Group's ability to achieve its projected results is dependent on many factors which are outside management's control. Actual results may differ materially from (and be more negative than) those projected or implied in the forward-looking statements. Such forward-looking information involves risks and uncertainties that could significantly affect expected results and is based on certain key assumptions. The following important factors could cause the Group's actual results to differ materially from those projected or implied in any forward-looking statements:

- the impact of regulatory decisions and changes in the regulatory environment;
- the impact of political and economic developments in Germany and other countries in which the Group operates;
- the impact of fluctuations in currency exchange and interest rates; and
- the Group's ability to achieve the expected return on the investments and capital expenditures it has made in Germany and in foreign countries.

The foregoing factors should not be construed as exhaustive. Due to such uncertainties and risks, readers are cautioned not to place undue reliance on such forward-looking statements as a prediction of actual results. All forward-looking statements included herein are based on information available to W&W as of the date hereof. W&W undertakes no obligation to update publicly or revise any forward-looking statement, whether as a result of new information, future events or otherwise, except as may be required by applicable law. All subsequent written and oral forward-looking statements attributable to W&W or persons acting on our behalf are expressly qualified in their entirety by these cautionary statements. The material is provided to you for informational purposes only, and W&W is not soliciting any action based upon it. The material is not intended as, shall not be construed as and does not constitute, an offer or solicitation for the purchase or sale of any security or other financial instrument or financial services would be made pursuant to offering materials to which prospective investors would be refrred. Any information contained in the material does not purport to be complete and is subject to the same qualifications and assumptions, and should be considered by investors only in light of the same warnings, lack of assurances and representations and other precautionary matters, as disclosed in the definitive offering materials. The information herein supersedes any prior versions hereof and will be deemed to be superseded by any subsequent versions, including any offering materials. W&W is not obliged to update or periodically review the material. All information in the material is expressed as at the date indicated in the material and is subject to changes at any time without the necessity of prior notice or other publication of such changes to be given. The material is intended for the information of W&W's institutional clients only. The information contained in the material should not be relied on by

In the United Kingdom this communication is being issued only to, and is directed only at, intermediate customers and market counterparties for the purposes of the Financial Services Authority's Rules ("relevant persons"). This communication must not be acted on or relied on by persons who are not relevant persons. To the extent that this communication can be interpreted as relating to any investment or investment activity then such investment or activity is available only to relevant persons and will be engaged in only with relevant persons.

