

Agenda

W&W – Overview & Strategy

Group and Segment Development Q3 2023

Outlook

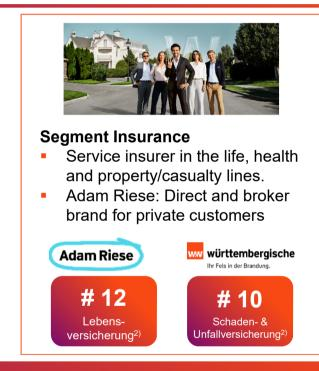
Appendix



Our business areas are supported by strong partners across the group





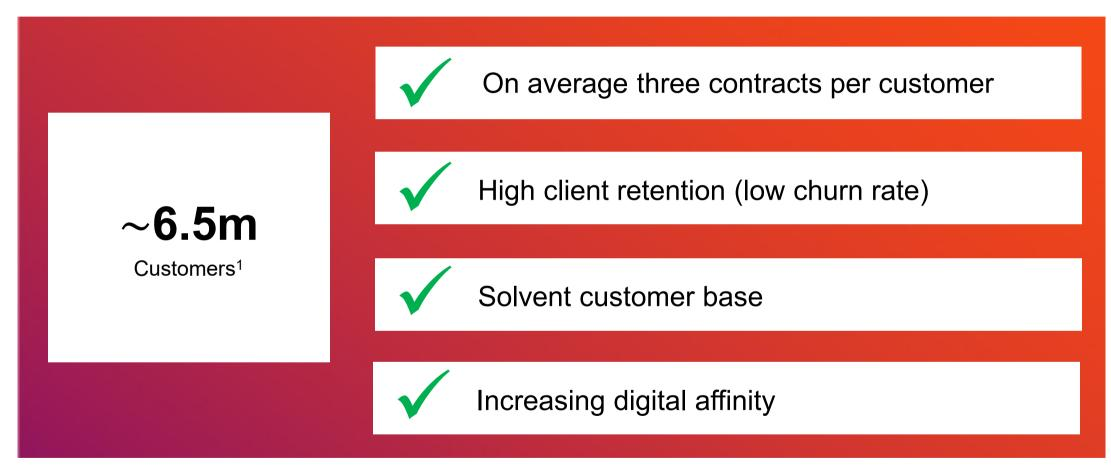




6.5 Mio. customers, 6,500 employees, one common location in Kornwestheim: the W&W-Campus




Excellent client base with growth potential





Note: 1) as of September 2023

The W&W Group pursues a multi-channel sales approach



Comprehensive multi-channel distribution approach opens up access to 55 million customers



To the point: Sustainability goals of the W&W Group









Own

operations

CO₂ -neutral operation

of own buildings and

vehicle fleet through

the use of ecological

energy sources and

compensation of the

remaining CO₂

emissions

Society

Promotion of cultural, sporting, social and regional offers

Expansion of our regional educational networks

Organisation

E | [S] [G]

Strengthen awareness for sustainability and anchor it across the Group

Expansion of responsible corporate governance

Employees

Developing the future of work and work culture

Increase employer attractiveness and employee satisfaction

Promote diversity

Customers and products

"Green" product lines and components in the business areas

Sustainable and resource-saving customer communication

Signatory of:

Capital investments and refinancing

Continuous reduction of CO₂ emissions towards climate-neutral capital investments by 2050

13 Mai 2020

Principles for Responsible Investment





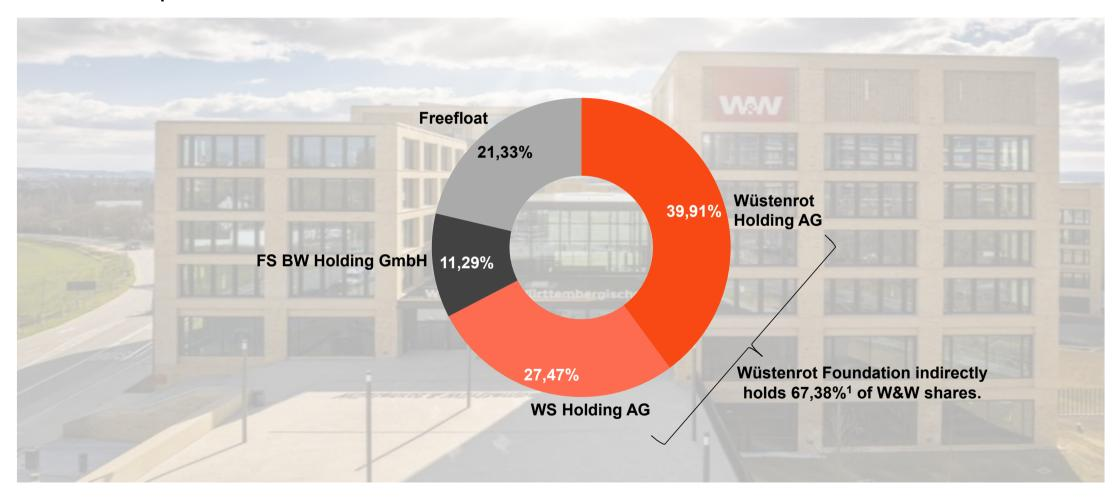


W&W Group is implementing these goals as part of a new sustainability strategy



W&W – Overview & Strategy

W&W Group structure

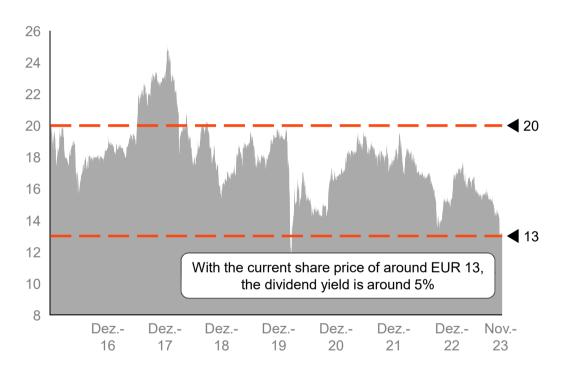




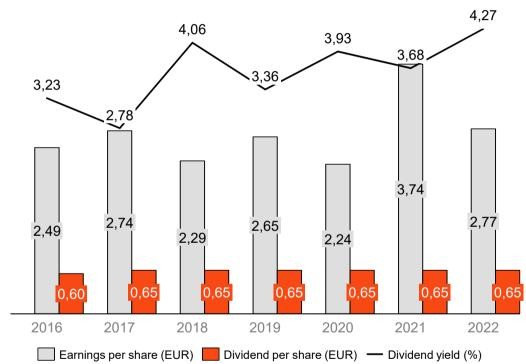
Anmerkung: 1) Own shares are not taken into account due to insignificance.

The W&W AG share – stable and reliable dividend as a quality feature

Share price currently at the lower end of the historical range



W&W has a constant dividend level





Current analyst recommendations at a glance

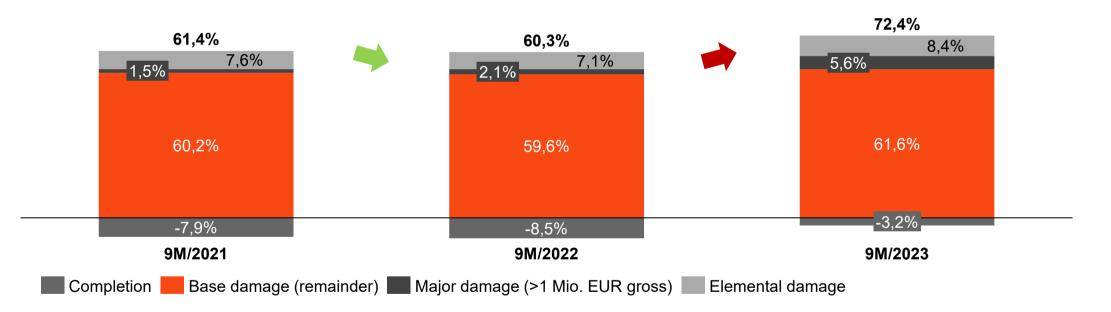
Analyst	Date	Recommendation	Comment
Metzler	23/11/01	Buy Price target: EUR 22,00	"Ironically, the profit warning might result in more generous dividends"
Montega	23/11/01	Buy Price target: EUR 23,00	"In our opinion, the forecast adjustment is partly a consequence of the new IFRS standard. With a balance sheet equity of around EUR 5.0 bn, W&W is currently trading at 0.25x book value. As of November 24, 2023, we no longer expect any increase in the dividend for FY 2023, so the dividend yield on March 27, 2024 should be 5.0%. We confirm our buy recommendation and our price target."
LBBW	23/10/25	Hold Price target: EUR 15,00	"The main reason for the revision of the earnings targets is apparently greater damage caused by storms and fires. In addition: While the HGB earnings forecast for W&W AG and, in this context, the planned dividend continuity were confirmed, the accounting rule IFRS 17, which has been applicable since the beginning of 2023, no longer offers any scope for earnings buffers. [] In connection with the clouded earnings outlook, we are therefore lowering our recommendation for the stock from "Buy" to "Hold" (price target: EUR 15)."



W&W - Overview & Strategy

Significant reasons for adjusting the IFRS earnings forecast

Net loss ratio burdened more heavily compared to previous years



Increase in general claims burden, driven by automotive, among other things due to a significant increase in claims in 2023



Agenda

W&W – Overview & Strategy

Group and Segment Development Q3 2023

Outlook

Appendix



Overview Q3 2023

The third quarter was characterized by a declining gross domestic product in Germany and increased financing costs, which had a particularly negative impact on residential construction. The stock markets also continued to be volatile due to ongoing concerns about inflation and interest rates. The development of claims, particularly in the third quarter, was characterized by an increase in severe weather events and therefore by a higher number of claims and claims expenses, especially in motor insurance. This resulted in a declining consolidated profit for the W&W Group of EUR 101.1 (previous year: 179.7) million.

The W&W Group continued to record successes in new business. A record level was achieved in gross new home loan savings business. However, new lending business declined due to increased financing costs. In personal and life insurance, the premium amount for new business increased. The growth path also continued in property and casualty insurance.

The W&W Group has been applying the new standard IFRS 17 "Insurance Contracts" since January 1, 2023. The previous year's figures were adjusted accordingly. IFRS 17 completely replaces the standard IFRS 4 "Insurance Contracts", which has been in force since January 1, 2005, and for the first time creates uniform requirements for the recognition, measurement, presentation and notes to insurance contracts and reinsurance contracts.

The W&W Group is committed to W&W Besser! the digital transformation process. The strategic projects were also further developed in the third quarter of 2023.



Introduction of IFRS 17

Implications on the W&W Group

Equity

Positive Implications:

 Compared to the previous accounting according to the superseded accounting standard IFRS 4, the Group's equity increases at the transition date.

Balance Sheet

Positive Implications:

 Previously existing valuation mismatches are expected to be reduced in the future. This means that the asset and liability sides of our consolidated balance sheets will be harmonized.

Earnings

Negative Implications:

Higher earnings volatility cannot be ruled out.



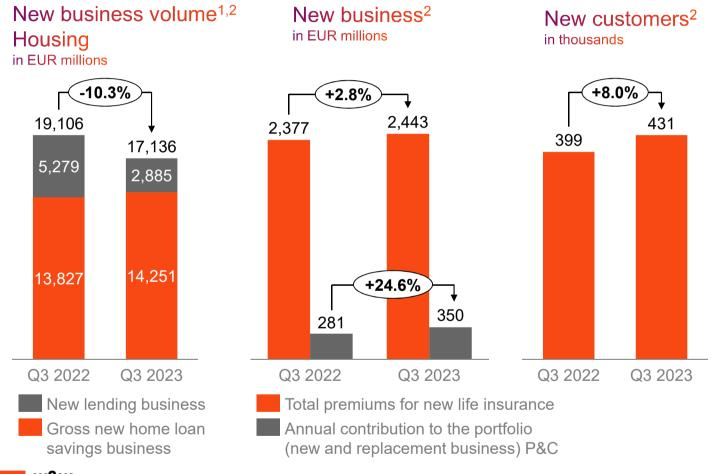




There is no change in our profitability or financial strength, only in the presentation of our results. As a result transparency increases and our earning power becomes more visible.



W&W core business mixed in an overall volatile market environment



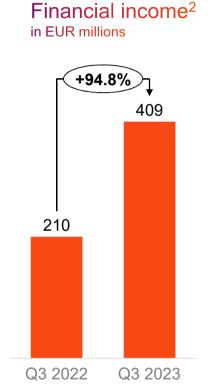
- A record level was achieved in gross new home loan savings business. However, new lending business declined due to increased financing costs
- In life insurance, the premium amount for new business increased.
 The growth path also continued in property and casualty insurance
- Continued encouraging increase in the number of new customers



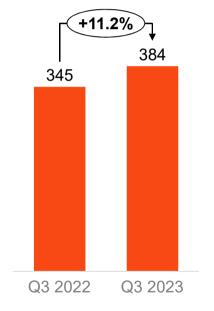
Notes: 1) New lending & new home loan savings business (incl. third party business).

2) Numbers rounded commercially.

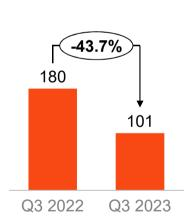
Decrease in consolidated net income due to unfavorable claims development







Net profit² in EUR millions



- Financial result characterized by a significantly better valuation result, which can be attributed to more stable capital markets compared to the previous year
- Increase in administrative expenses through increased material expenses, including marketing initiatives and investments in IT infrastructure
- The decline in consolidated net income is primarily due to the development of claims and higher claims expenses, particularly in motor insurance



IFRS consolidated income statement¹

in Mio. EUR	Q3 2023	Q3 2022	Delta
Net financial income	409	210	199
Current net income	965	888	77
Net expense from risk provision	-20	-18	-2
Net measurement gain/loss	46	-1,188	1,232
Net income from disposals	92	209	-117
Insurance finance result	-674	319	-993
Technical result (net)	77	230	-153
Property/Casualty Insurance segment	14	154	-140
Life and health insurance segment	65	72	-7
Net commission expense	-21	-2	-19
General administrative expenses (net)	-384	-345	-39
General administrative expenses (gross)	-828	-777	-51
General administrative expenses attributable to the technical result	444	431	13
Net other operating income/expense	60	140	-80
Consolidated net income before income taxes	141	233	-92
Income taxes	-40	-53	13
IFRS consolidated net profit	101	180	-79

- In the previous year, the rise in interest rates and declining stock markets had a negative impact on the market values of securities, while valuation gains were able to return to normal in Q3 2023. Declining sales result due to lower realizations. Non-periodic special effect in the residential segment included in the current result
- Reclassification of the financial result of personal insurance into the underwriting result
- Underwriting result due to loss development (major losses and automotive) significantly below previous year, personal and life insurance below previous year

Note: 1) Numbers rounded commercially



Consolidated balance sheet Q3 2023 and previous year¹

in EUR millions	Q3 2023	AS 2022	Delta
Financial assets at fair value through profit or loss	10,297	10,276	21
Financial assets at fair value through other comprehensive income	22,011	22,878	-867
Financial assets at amortised cost	28,533	27,791	742
Investment property	2,510	2,440	70
Assets from insurance business	394	345	49
Insurance contracts issued that are assets	71	71	0
Reinsurance contracts held that are assets	323	274	49
Other assets	2,771	2,628	143
Liabilities	27,514	27,299	215
thereof deposits	25,361	25,630	-269
Technical provisions	30,038	30,299	-261
Property/Casualty Insurance segment	2,320	1,963	357
Life and Health Insurance segment	27,717	28,336	-619
Other provisions	1,843	1,906	-63
Other liabilities	1,592	1,484	108
Equity	4,806	4,894	-88
Total equity and liabilities	66,674	66,589	85

- Interest-related decline in market values for fixed-interest securities
- Increase in construction loan portfolio, particularly from interim loans. New commitments are still higher than repayments
- For property and casualty insurance, the usual increase in provisions compared to end of year ("carried forward premiums") and higher claims volume. For personal and life insurance, provisions increased due to a slight decline in interest rates in Q3 2023
- Decrease in equity: Consolidated profit Q3 2023 is overcompensated by declining OCI and dividend distribution



Note: 1) Numbers rounded commercially.

Segment overview

Reported segments ¹ (in EUR millions)	IFRS 17 Q3 23	IFRS 17 Q3 22	Delta
Housing segment	51.7	56.6	-4.9
Life/Health Insurance segment	22.2	31.7	-9.5
Property/Casualty Insurance segment	9.9	97.9	-88.0
All other segments/consolidation	17.3	-6.5	23.8
Consolidated net income	101.1	179.7	-78.6
Net income before taxes	141.1	232.6	-91.5
Taxes	-40.0	-52.9	12.9

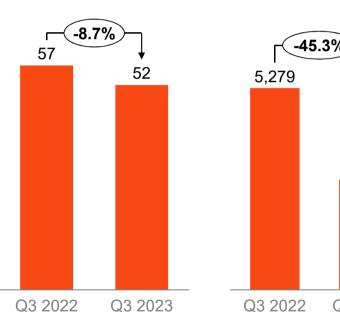


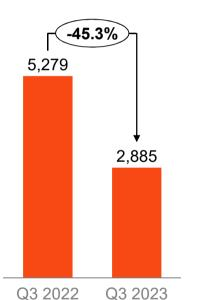
Segment Housing

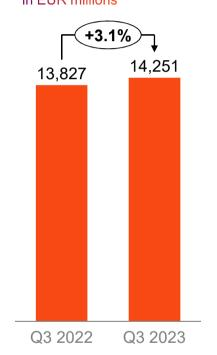
Segment net income² in EUR millions

in EUR millions

New lending business^{1,2} New home loan savings business (gross)² in EUR millions





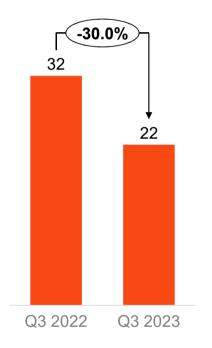


- Declining segment result compared to the previous year
- Due to the difficult economic conditions, the volume of new lending business developed in line with the market and was below the very strong previous year's figure
- Gross new home loan savings business amount and net new business (new business redeemed) achieved the best nine-month results in the company's history

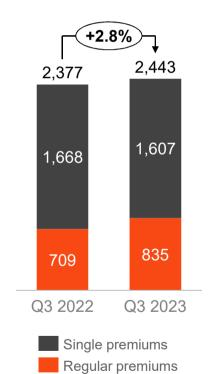


Life and Health insurance segment

Segment net income¹ in EUR millions



New business premiums¹ in EUR millions



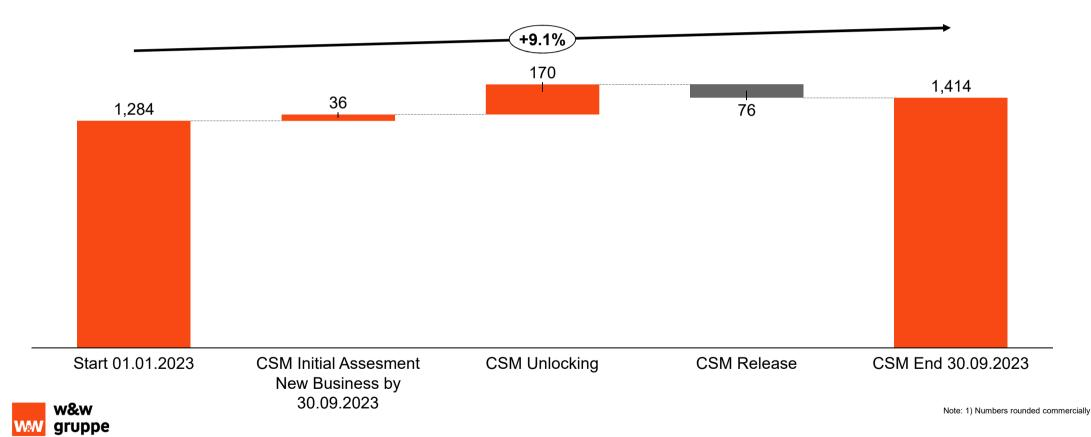
- Segment result below previous year, in particular due to special effects in underwriting in 2022 and higher administrative expenses (net)
- The premium amount for new business increased. The growth in company pension schemes made a significant contribution to this



Note: 1) Numbers rounded commercially.

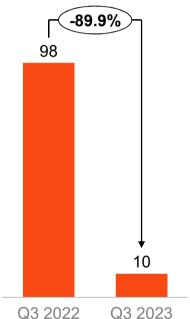
Life and Health insurance segment

Issued insurance contracts according to assessment components of personal insurance Contractual Service Margin (CSM) Gross 2023¹ in EUR millions



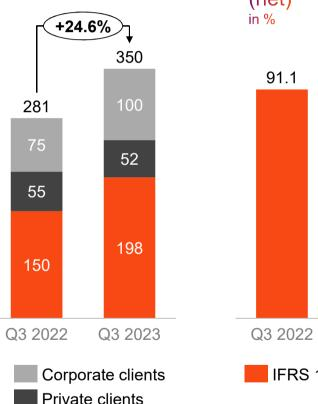
Property and Casualty insurance segment

Segment net income² in EUR millions






Automotive



Combined Ratio^{1,2} (net)



- Segment result significantly below previous year, particularly due to increased claims expenses, lower actuarial result and increased administrative expenses
- Both pure new business and replacement business increased compared to the previous year. The corporate and automotive clients segments grew significantly. However, the private clients sector declined compared to the previous year



Notes: 1) DAV definition, future changes possible. 2) Numbers rounded commercially

Agenda

W&W – Overview & Strategy

Group and Segment Development Q3 2023

Outlook

Appendix



Outlook

Outlook for 2023 as a whole

Given the extraordinary burdens, we have adjusted our expectations for the 2023 financial year. The increase in severe weather events and higher claims expenses, particularly in automotive insurance, mean that the IFRS consolidated result will be below our previous forecast of EUR 220 to 250 million.

We now expect a consolidated result in the range of EUR 130 to 160 million.

At the same time, we are sticking to the forecast for W&W AG's HGB result of around EUR 120 million.

The forecast is subject to the proviso that there are no capital market upheavals, economic downturns or unforeseeable major loss events in the remainder of the year.



Agenda

W&W – Overview & Strategy

Group and Segment Development Q3 2023

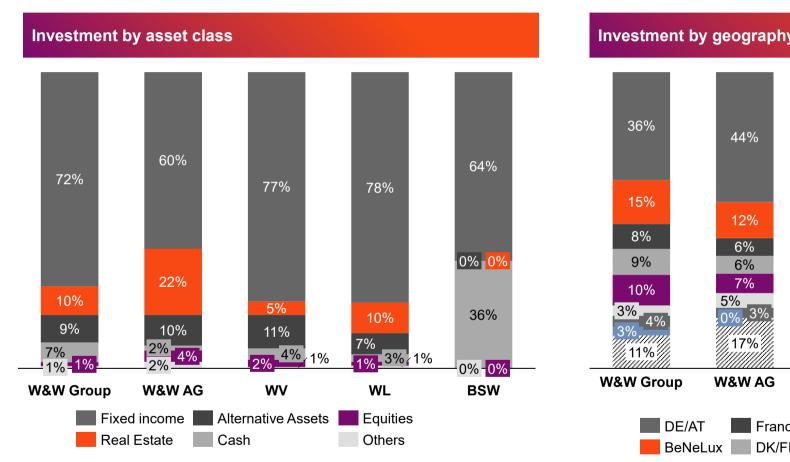
Outlook

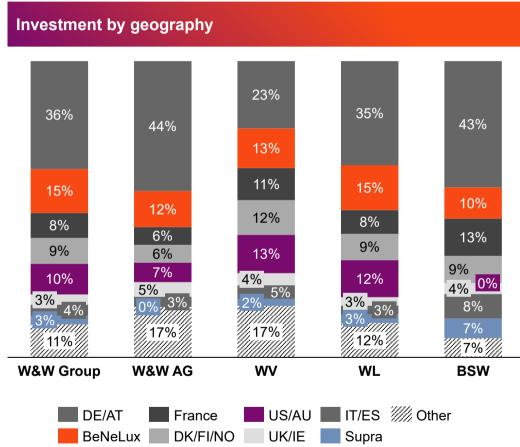
Appendix



Appendix

Investment of the W&W Group and the individual companies as of June 30, 2023



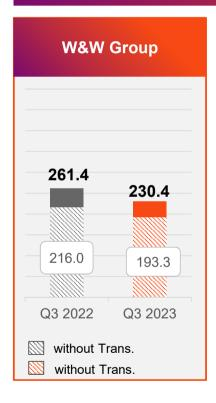


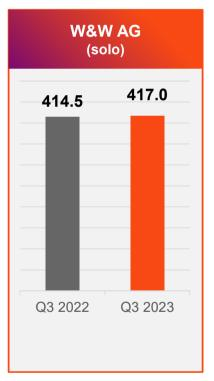


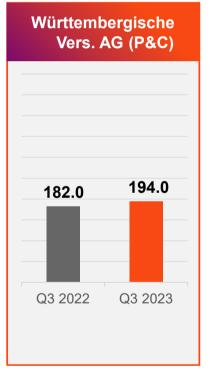
Appendix

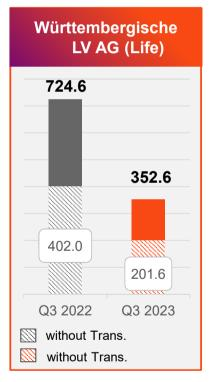
Overview regulatory capital of group key entities


Regulatory capital of group key entities in % (Solvency II ratios for insurance entities)

















IR contact

Be sure to keep in touch with us

27.11.2023

27.03.2024

Eigenkapitalforum, Frankfurt am Main

Annual Financial Report W&W Group

For further information, please contact

Michael Ellwanger
Head of Investor Relations

+49 711 662 725252 <u>ir@ww-ag.com</u>



Please visit our IR website: https://www.ww-ag.com/en/investor-relations



Disclaimer

This presentation and the information contained in it, as well as all other documents and explanatory notes (collectively, the "Material"), are issued by Wüstenrot & Württembergische AG ("W&W").

This presentation contains certain forward-looking statements and forecasts that reflect the current views of W&W management with respect to certain future events. These forward-looking statements consist of, but are not limited to, all statements that do not represent historical facts and circumstances, including but not limited to statements about W&W's future financial position and financial performance and its strategies, plans, objectives, and targets, as well as future developments on the markets in which W&W operates or seeks to operate. The ability of the W&W Group to achieve the projected results depends on many factors that are outside the control of management. Actual results may differ substantially from (and be more negative than) those projected or implied in the forward-looking statements. Such forward-looking information is associated with risks and uncertainties that could have a substantial impact on expected results, and it is based on certain key assumptions. The following important factors could cause the Group's actual results to differ considerably from those projected or implied in the forward-looking statements:

- the impact of regulatory decisions and changes in the regulatory environment:
- the impact of political and economic developments in Germany and other countries in which the Group operates:
- the impact of fluctuations in exchange rates and interest rates; and
- the ability of the Group to generate the expected income from the investments and capital expenditures that it has made in Germany and abroad.

The foregoing factors should not be considered exhaustive. As a result of such uncertainties and risks, readers are cautioned not to place undue reliance on such forward-looking statements as a prediction of actual results. All forward-looking statements contained herein are based on information that was available to W&W at the time of publication of this document. W&W assumes no obligation to publicly update or revise any forward-looking statements, whether as a result of new information, future events or other reasons, other than where it is required to do so by applicable law. All subsequent written or verbal forward-looking statements attributable to W&W or persons acting on our behalf are expressly qualified in their entirety by these cautionary statements. The Material is provided to you for information purposes only, and W&W is not soliciting you to act on the basis of it. The Material is not intended as an offer or solicitation to buy or sell any security or other financial instrument or any financial service of W&W or any other entity, nor may it be construed as such, and it does not represent an offer or solicitation to buy or sell. Any offer of securities or other financial instruments or financial services would be made on the basis of offering materials to which potential investors would be referred. The information contained in the Material does not purport to be complete and is subject to the same qualifications and assumptions. It should be considered by investors only in light of the same warnings, lack of assurances and other precautionary measures as are disclosed in the definitive offerings materials. The information contained herein supersedes all prior versions of this document and will be deemed superseded by any subsequent versions, including any offering documents. W&W is not obligated to update the Material or to periodically review it. All information in the Material is expressed as at the date indicated in the Material and may be changed at any time without the need for prior notice or other publication of such changes. The Material is intended solely for the information of W&W's institutional customers. The information contained in the Material should be not be viewed by any person as reliable.

In the United Kingdom, this communication is issued and addressed only to intermediate customers and market counterparties within the meaning of the rules of the Financial Services Authority ("relevant persons"). Persons who are not relevant persons may not act or rely on this communication. To the extent that the communication can be construed as relating to an investment or investing activity, such investment or activity is available only to relevant persons and will be engaged in only with relevant persons.

